

# **SmartClass<sup>™</sup> TPS**

## **Broadband DSL Test Instrument**



The Viavi Solutions® SmartClass TPS handheld test instrument helps fied technicians roll out broadband access networks and services, delivering a pristine copper access infrastructure that can support triple-play services and meet critical quality-of-service (QoS) and quality-of-experience (QoE) requirements.

This all-in-one tool can test copper, fiber, asymmetrical, and very-high-speed digital subscriber lines (ADSL2+/VDSL2 annex A and B, bonding, vectoring), WiFi, coax and HPNA networks, internet protocol (IP) data, voice over IP (VoIP), and IP video with straightforward pass/fail results and detailed analyses of physical and application-layer-related problems.

To ensure that installation and repair jobs have been completed successfully, the SmartClass TPS verifies the access copper loop's physical health, digital subscriber line (DSL) performance, QoS/QoE of triple-play services, and home distribution networks. In addition, the CableCheck and OneCheck automated test suites improve technician efficiency by simplifying test configurations and results, cutting test times by more than half. The iOS® and Android™ mobile apps expand this efficiency, enabling mobile integration. Overall, with SmartClass TPS, operators and service providers can locate and repair faults more quickly to confidently guarantee service quality.

















### **Key Benefits**

- Reduce repeat faults, save money with comprehensive testing in an all-in-one tool
- Cut test times in half for xDSL and tripleplay services with OneCheck™
- Avoid the complexity of copper testing with one-button CableCheck™
- Save time using SmartIDs™ to troubleshoot an entire multipoint coax network in one test
- Improve overall technician efficiency with mobile apps and simplified, one-button testing

### **Key Features**

- Tests ADSL2+/VDSL2 (annex A and B) including bonded and vectored pairs, broadband services (data, VoIP, and IP video), copper, POTS, fiber, WiFi, and coax/HPNA
- Web browser
- Supports WiFi
- OneCheck automates all ADSL2+/VDSL2, data, VoIP, and IP video tests and reports all key quality metrics
- CableCheck verifies copper-pair health with balance testing and ground checks
- Mobile App for iPhone/iPad (iOS app) and Android phones/tablets (Android app) provides remote control, job management, and technical support content, including tutorials
- StrataSync™ cloud-enabled architecture provides easy asset and test data management

## All-in-One Design

With the advent of cloud-based applications and always-on, always-connected smartphones and tablets, service providers have high expectations for seamless integration between their devices and the back office.

SmartClass TPS design highlights include:

SmartClass TPS Feature	What It Does	Why It Is Needed
All-in-one hardware	Enables tests for all DSL, Copper (optional), and all triple-play/ HPNA services, as well as coax and fiber (with accessories)	Complete test set for broadband DSL maintenance
2-DSL variant hardware	HW1 supports DSL bonding; HW2 supports ADSL annexB; both support vectoring and DSL RTX (G.INP)	More flexibility to fit local DSL standards
Remote software upgrades	Software can be enhanced and upgraded in the field	Keeps hardware updated with the latest best-practice applications
WiFi connectivity	Optional wireless connectivity	Easy communication with mobile devices, WiFi testing and triple-play test through WiFi interface
OneCheck	Automated Viavi suite of tests, many with pass/fail results	Leverages best practices to make complex tasks easy
StrataSync	Cloud-based solution manages Viavi instrument assets and field data results	Plug-and-play back- office integration



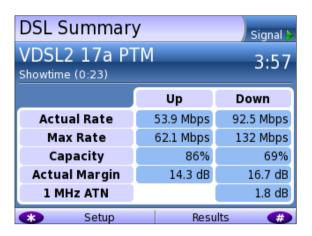


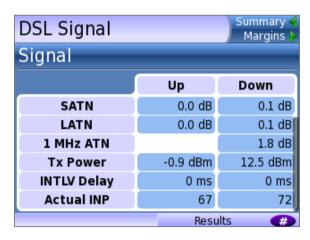
## ADSL2+/VDSL2

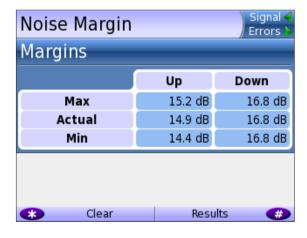
A common DSL sync test is performed with every dispatch because it is essential to helping field technicians understand DSL link quality (bandwidth rates, margins, errors, and likelihood for errors). This same test also helps determine whether issues are coming from the equipment (CPE or DSLAM ports) or from the profile settings.

SmartClass TPS supports ADSL/2/2+ Annex A and Annex B, and VDSL2 on single-line (up to 30a). It also supports DSL physical layer retransmission (G.INP). The table below shows the typical tests technicians are required to perform:

DSL Test	What It Does	Why It Is Needed
Synchronization test	Synchronization in auto mode or with a dedicated profile	Connection and provisioning problems
Profile	Current profile set	Mismatch between DSLAM profile, CPE settings, and customer's expectations
Margins and attenuation	SNR ratio margins and loop attenuations	Copper loops are exposed to external noise. Adequate noise margins maintain DSL connection quality. Higher attenuation results in lower SNR.
DSL errors	CRC, FEC, LOS, LOF, and LOP	DSL errors will transfer to application layers such as IP video
DSL RTX (G.INP)	DSL retransmission: status, retransmitted DTUs, corrected DTUs, uncorrected DTUs, INP REIN	DSL RTX support to match CPE and statistics to highlight DSL lines at risk, already using retransmission
BPT graph	Number of BPT identifies disturbers/interferers	Number of BPT identifies disturbers/interferers.
Hlog graph	Loop attenuation component of the channel transfer function (during the modem training phase)	Can detect bridged taps, degraded contacts, and bad joints
QLN graph	External noise floor of the DSL line	Shows frequency of potential disturbers/ interferers on the DSL line





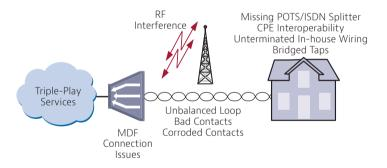


## Copper

The SmartClass TPS provides an automatic one-button CableCheck function with pass/fail results for important copper test parameters, even in environments that produce a high level of noise and interference. The CableCheck test sequence lets users secure accurate test results and identify obvious copper faults, such as misconnections or copper loops that are too long, with minimal training.

Basic tests required in today's copper network include:

Copper Test	What it Tests	Why it is Needed
Digital volt-ohm meter (DVOM)	DC/AC voltage, loop current, loop resistance, distance-to-short, and leakage	Overall copper health, risk of no DSL synchronization
Opens	Capacitance and loop length	Cable damage, to determine if loop length is acceptable for DSL
Balance	Longitudinal balance, resistive balance, capacitive balance	Robustness against noise, otherwise reduced bits per tone
Load coil	Presence of load coils and location	Load coils act as low- pass filters and must be removed for DSL to function properly



The SmartClass TPS CableCheck script automates copper qualification with a single-ended line test (SELT) and pass/fail results to simplify copper testing.

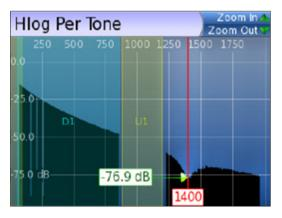
## Hlog

Copper loops that perform well for ADSL2+ may fail dramatically with full VDSL2 performance. Short bridged taps (between 2-50 m/ 5-150 ft) located in homes can degrade VDSL2 data rates significantly.

The graphical Hlog diagnostic mode on the SmartClass TPS easily detects bridged taps, including their approximate length and frequency areas of noise interference. A bridged tap causes a dip on the Hlog graph, which represents the attenuation per frequency of the line. The Hlog data is assessed during the DSL training phase.

Removing bridged tap faults lets operators provide more reliable DSL lines with higher data rates. Also, it is easy to recheck with Hlog to ensure that there's no more dip: meaning no more bridged tap.

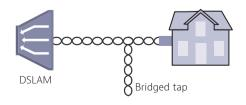
DSL Test	What it Tests	Why it is Needed
Hlog	Loop attenuation component of the channel transfer function (during the modem training phase)	Can detect bridged taps, degraded contacts and bad joints



A bridged tap causes a dip on the Hlog graph; this example shows a bridged tap length of approximately 8 m



No more bridged tap



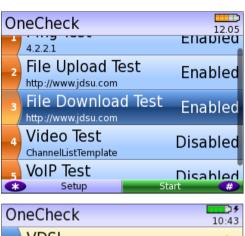
Bridged taps can impact DSL performance

## OneCheck

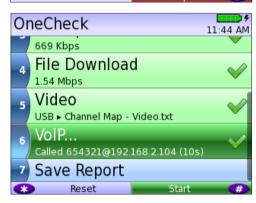
OneCheck is a fully automated, single-button application that tests with clear pass/fail results, data throughput, VoIP, and video over DSL, Ethernet, or WiFi.

This application lets technicians overcome the complexity of testing all technologies simultaneously. OneCheck significantly reduces test times and lets technicians test all services with minimal training. Consistently following test methods and procedures, operators also reduce working CPE swap outs, second customer visits to solve problems, and repeats; all services are checked before closing a job. OneCheck results also provide insightful test data from the field which can help improve network design and overall QoS.

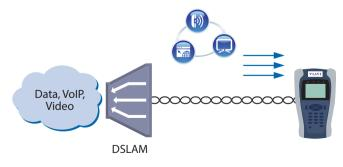
Test	What it tests	Why is it needed?
Physical link*	DSL with pass/fail on connection rate, maximum rate, noise margin, and attenuation	High data rates achieved with VDSL and/or DSL bonding are more susceptible to impairments due to a higher transmission frequency range and complex protocols. Good data, VoIP, and video services QoS require a pristine physical link.
Network authenti- cation	Network authentication using IPoE/IPoE6 or PPPoE, with user login status information	Certifying the network during customer service turn-up.
IP ping	Connectivity and delay time through the network with pass/fail results for receiving a successful ping reply within set timing thresholds (average or maximum ping time)	Network delay is crucial, especially with high- interaction applications such as gaming.
File upload	File upload rates using FTP or HTTP protocol with pass/fail results for targeted rates	DSL profile parameters, such as impulse noise protection (INP) and delay and network aggregation issues, determine user- experienced data speeds.
File download	File download rate using FTP or HTTP protocol with pass/fail results for targeted rates	DSL profile parameters, such as INP and delay and network aggregation issues, determine user- experienced data speeds.
Video	Verifies that all video channels based on a loaded channel list are available and perform according to QoS thresholds (latency, jitter, loss) with pass/fail results	Verify video channel availability and quality to meet customer expectations.
VoIP	Registration at the gateway by placing an automated or manual call with call quality according to QoS thresholds (loss, jitter, delay) with pass/ fail results and includes an MOS result.	Ensure that service setup and provisioning match the customer profile. Verify connectivity beyond the signaling gateway and ensure user-perceived premium call quality.







Technicians can choose which OneCheck tests to run, stop, resume, reset, and receive clear pass/fail results in CSV, HTML, or PDF file format.



SmartClass TPS OneCheck automates DSL, data, VoIP, and video testing with pass/fail results to significantly reduce test time.

## IP Video

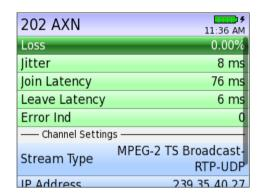
The SmartClass TPS can test multiple standard- (SDTV) and high-definition television (HDTV) streams regardless of compression format (Motion Picture Experts Group 2 [MPEG-2], MPEG-4p10/H.264 or VC-1, and others) and automatically detects the stream type with the Broadcast Auto feature.

The SmartClass TPS IP Video application allows for termination of the IP video stream anywhere in the access network using the DSL, Ethernet terminal equipment (TE), or WiFi interface. The SmartClass TPS Monitor and Through mode also helps users identify faulty equipment.

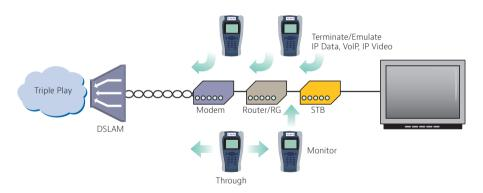
Key performance indicators for real-time protocol (RTP), the correlation to DSL errors, along with an optional video mean opinion score (VMOS) test enables the SmartClass TPS to truly measure network QoS and QoE.



The SmartClass TPS VideoCheck channel summary shows each channel's availability as well as the QoS.



Detailed QoS results for each channel tested in the SmartClass TPS VideoCheck



Through, Monitor, and Emulation modes

## **VoIP**

The SmartClass TPS is the ideal test tool to quickly place VoIP calls and verify QoS via mean opinion score (MOS) values.

A DSL, Ethernet TE, or WiFi interface allows for testing VoIP anywhere in the access network, replacing either the DSL modem, VoIP phone, or both. The SmartClass TPS also includes an Auto Answer mode in which the unit automatically responds to an incoming call.

Viavi provides a wide range of signaling protocols including SIP, H.323, MGCP and SCCP, and voice decoding (G.711, G.722, G.723, G.726, and G.729).

Typical VoIP tests that today's field technicians require include:

VoIP Test	What it Tests	Why it is Needed
Service setup/ provisioning	Registration with gateway: SIP, H.323, MGCP, SCCP	User setup and server availability. VoIP clients and servers allow complex setups.
Connectivity beyond signaling gateway	Placing test calls on and off network	Call connection from VoIP- to-VoIP and VoIP-to-Public Switched Telephone Network (PSTN).
Call quality	MOS, near- and far-end QoS with packet loss, jitter, delay, and R-Factor	Tests how VoIP calls are transferred through the network and received at the customer premises.



VoIP Audio QoS screen



The SmartClass TPS tests VoIP throughout the IP network registration with gateway, test calls on and off the network, and measures near- and far-end IP QoS and MoS.

## WiFi

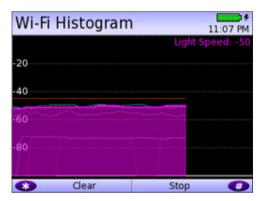
The use of wireless devices and wireless networks is becoming a common part of every household. With the addition of WiFi in the SmartClass TPS, technicians are equipped with wireless 802.11b/g/n (2.4 GHz) testing capability to show the signal strength, secure set identification (SSID), configured channel, security, MAC address, and 802.11 protocol at the test location of each wireless 802.11b/g/n network in the area. It also indicates whether a network is secure or vulnerable to security threats. This capability lets technicians properly set up the subscriber's network to find optimal wireless router placement and troubleshoot wireless connectivity or issues with web-surfing speed.

SmartClass TPS WiFi tests and configurations include:

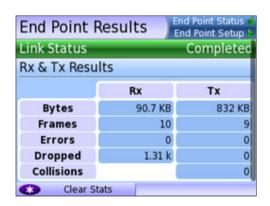
WiFi Tests	What it Tests	Why it is Needed
WiFi Scan	WiFi access point (AP) station scan	Discover potential interfering networks (which could cause slow surfing/data transfer speeds), and locate weak spots in the WiFi signal to suggest a better location of the router
WiFi Network	Connect SC-TPS wirelessly to a WiFi AP as an endpoint	Understand wireless network quality by viewing connection statistics or running tests such as OneCheck, IP Data, and Web Browser
WiFi AP	Connect SC-TPS via Ethernet cable to a router or residential gateway to configure as a WiFi AP (Ethernet bridge to WiFi)	Verify internet connectivity, configure CPE, and run tests from mobile devices
DSL Bridge to WiFi	After normal DSL synchronization, then can enable SC- TPS as WiFi AP (DSL bridge to WiFi)	Verify internet connectivity and run tests from mobile devices
Remote Access WiFi Interface	Enable SC-TPS for wireless remote access	Use the Viavi mobile device application to remotely control the SC-TPS to improve efficiency



WiFi scan summary



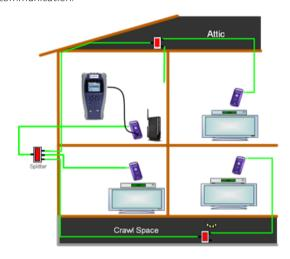
WiFi histogram



**Endpoint results** 

### Coax

SmartID test mode is a standard feature in SmartClass TPS meters with hardware type of "CPU Gen 2" or later, which was released with software version 3.0.5. The SmartID test works with optional SmartID coax probes to quickly display and certify subscriber coax topology. It identifies and locates physical-layer impairments that affect both triple-play and multiroom DVR services which use HPNA communication.



Coax home network under test with SmartIDs

Testing with a SmartID probe at each outlet that will supply customer premise equipment (CPE), such as a set-top box (STB) or residential gateway (RG), lets a technician verify that each coax path can handle all planned services.

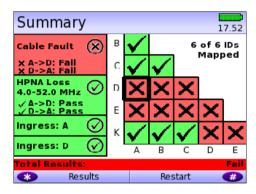
The SmartID system saves troubleshooting time by showing technicians impairment locations immediately. Technicians don't have to repeatedly segment the network, make a change, and then retest. Often, when technicians determine that a coax cable is faulty, they simply replace it when it could be easily fixed. Time and money wasted to re-run, bury, or hang a new drop adds up quickly. SmartIDs provide information to the technicians so they can determine whether they can quickly fix the drop, need to replace it with a new one, or use an alternative means to supply service to the desired location.

Drilling down, the technician can determine exactly how far the impairment is from the outlet, simplifying and speeding the process of locating and fixing the problem. SmartID probes are available in kits that let a technician test the whole home network in one test that typically takes less than 2 minutes.

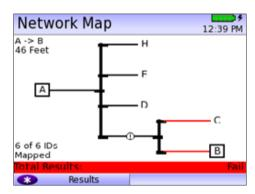
After completing physical-layer testing with SmartIDs, a technician can verify the coax network with the CPE using the HPNA Test.



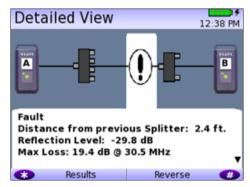
SmartID coax probe



SmartID test summary results screen



SmartID network map screen



SmartID detailed view screen

## **HPNA**

HPNA, a technology standard developed by the Home Phoneline Network Alliance (HomePNA™), builds on Ethernet and allows all the components of a home network to connect and integrate over an unpredictable wiring topology. The HPNA communication is used to pass information around a home to other HPNA-connected devices.

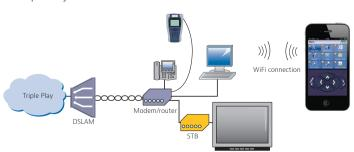
In the HPNA test, the SmartClass TPS connects to the HPNA network via CPE and communicates with the HPNA host of the network to initiate the test. Each communication path between all HPNA nodes will be tested on the network, letting users segment problem node paths, node-to-node communication issues, and verify correct functionality of the whole network. The SmartClass TPS lets users verify that HPNA networks are operating within expected service quality metrics and set up pass/fail limits to help simplify testing.

HPNA	TEST		9:39 AM
HPNA Press OK	Pass to get the detail	link informatio	n 🗸
Link	Rate,Mode	PER	SNR
1> 2	112Mbps,16/7	0.00e+00	38.85 dB
1> 3	112Mbps,16/7	0.00e+00	39.46 dB
2> 1	112Mbps,16/7	0.00e+00	41.00 dB
2> 3	112Mbps,16/7	0.00e+00	39.64 dB
3> 1	112Mbps,16/7	0.00e+00	38.82 dB
	Restart	Statistic	30 FO dD

HPNA test results summary screen

## **Mobile Device Application**

The SC TPS mobile device application is available for iOS and Android devices and enables quicker, more efficient testing with immediate access to technical support information. Now, the SmartClass TPS can remain plugged into one location in the house while technicians move easily and quickly to remote locations simply using the app via a wireless connection back to the SmartClass TPS tester. The app also lets technicians see all test results screens from SmartID measurements on one screen, saving time and eliminating the need to switch test results, as well easily managing job files and exporting completed jobs to a server.



Remote access to SmartClass TPS from mobile device

## **Fiber**

Broadband DSL networks and broadband triple-play services often rely on fiber networks. An example is fiber-to-the-cabinet (FTTC) that brings the DSLAM closer to the customer for greater VDSL bandwidth. The DSLAM is served with a fiber back to the exchange to carry broadband signals. Another example is business customers connected to their service providers via ADSL2+/VDSL and via fiber. This drives the need for field technicians who work in these environments to have both DSL and fiber test capabilities.

For point-to-point fiber installation such as FTTC or business connections, field technicians can use the SmartClass TPS together with the Viavi MP-60 or MP-80 USB Optical Power Meter (OPM) to ensure that fiber cable attenuation meets system requirement performance and is ready to survive network aging and environmental impacts.

In combination with a Viavi SmartPocket OLS (optical laser source), the SmartClass TPS equipped with an MP-60 or MP-80 OPM can automatically perform optical link loss measurement at different wavelengths—resulting in a faster and more comprehensive fiber test.

Fiber Test	What it Tests	Why it is Needed
Optical power level	Optical power level with pass/fail and reference values	Optical loss must be within budget at ONU site



Optical Power Meter screen



SmartPocket OLS (optical laser source)

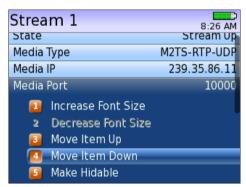
## **Navigating the SmartClass TPS**

The SmartClass TPS adopts a new navigation concept with a user interface that o ers a wide range of personalization features, letting users customize it based on job task and preferences. They can increase or decrease the font size, move menu items up or down, hide or highlight specific menu selections, and change language options.

With remote operation included, training users becomes easy and also provides additional value when coaching users remotely or performing onsite troubleshooting.



Utility screen



Customizable features

## **Instrument Handling**

The SmartClass TPS makes transferring results and test configuration files easy using a USB memory device or directly accessing the file manager on the test instrument through the embedded FTP server, or via the integrated Viavi StrataSync capabilities. Result files are available in .pdf, .csv, and .html file formats.

Technicians can also easily add new features and functions to units while in the field using StrataSync, a USB, or FTP.



## StrataSync

Field operations must maintain the latest firmware and software on their assets and then find solutions to more easily add new functionalities once they are deployed in the field. At the same time, they face challenges implementing best practices for specific configurations or regional automated tests on a wider scale. Also, most field test results gathered after spending valuable time on a customer line are lost and cannot be reused. Manual operation limits the reach of good ideas—but StrataSync fixes these issues and expands SmartClass TPS benefits.

StrataSync is a hosted, cloud-based solution that manages assets, configurations, and test data for Viavi instruments to ensure they are all equipped with the latest software and installed options. It manages inventory, test results, and performance data from anywhere with browser-based ease improving both technician and instrument efficiency. StrataSync manages and tracks test instruments and collects data from the entire network that can be leveraged for results analysis, and informs and trains the workforce.

StrataSync	What It Does	Why It Is Needed
Asset management	Manages and tracks test instruments by displaying assets, versions, and locations. Maintains accurate instrument configuration. Provides visibility into instrument utilization.	Save time by eliminating time wasted on instrument setup. Reduce repeats with correctly configured instruments. Improve results and reduce operating costs.
Data-result management	Collects and analyzes results with centralized collection and storage, secure visibility from anywhere, and consolidated test data/metrics.	Access more data with centrally collected results for better use. Speed problem resolution by sharing data for faster troubleshooting.  Drive compliance by tracking and comparing technician performance.
Updates the workforce	Informs and trains the workforce through alerts, release notes and manuals, and a comprehensive product-knowledge library.	Inform the workforce using a single source for instrument status, new capabilities, and educational content. Improve performance with quick access to training and troubleshooting information. Stay current with alerts for expiring warranties.



StrataSync architecture

Specifications	
DSL Modem	
Test Interface	
ADSL2+/VDSL2	2, RJ45 (single pair and bonded)
Configuration	s
Modem Chipset	Broadcom 63168
Catalog #	Configuration
SCTPS- BONDED	SmartClass TPS VDSL Mainframe (17a BONDED)
SCTPS- BONDED-CU	SmartClass TPS VDSL/Copper Mainframe (17a BONDED)
VDSL Standar	d Compliance
ITU-T G.993.2 V	/DSL2
ITU-T G.998.1 A	TM bonding
ITU-T G.998.2 F	PTM bonding
ITU-T G.993.5 Self-FEXT cancellation (vectoring)	
ITU-T G.998.4 Improved impulse noise protection for DSL transceivers	
Single-pair profiles: 8a/8b/8c/8d, 12a/12b, 17a, 30a	
	les: 8a/8b/8c/8d, 12a/12b, 17a
Band plan 997 and 998, U0 band	
Bonding mode	for all specified profiles
	bonding for all specified profiles
Vector-friendly	
ADSL Standar	
ITU-T G.992.1 Annex A (ADSL)	
ITU-T G.992.3 Annex A, L, M (ADSL2)	
ITU-T G.992.5 Annex A, M (ADSL2+)	
ITU-T-G.998.1 ATM bonding	
ITU-T-G.998.2 PTM bonding	
ANSI T1.413-199	<u>'</u>
ITU-T G.992.5 INP Amendment 3	

Modem Chipset	Broadcom 63168
Catalog #	Configuration
SCTPS-AB	SmartClass TPS VDSL mainframe ANX A/B VDSL 30a
SCTPS-AB-CU	SmartClass TPS VDSL/copper mainframe ANX A/B — VDSL 30a

## **VDSL Standard Compliance**

ITU-T G.993.2 Annex A, B (VDSL2)

ITU-T G.993.5 Self-FEXT cancellation (vectoring)

ITU-T G.998.4 Improved impulse noise protection for DSL transceivers

Single-pair profiles: 8a/8b/8c/8d, 12a/12b, 17a, 30a

Band plan 997 and 998, U0 band

Vectoring for single-pair profiles: 8a/8b/8c/8d, 12a/12b, 17a

Vector-friendly mode

ADSI Stan	dard Compliance
	2.1 Annex A, B (ADSL)
	2.3 Annex A, B, J, L, M (ADSL2)
	2.5 Annex A, B, J, M (ADSL2+)
	-1998, Issue 2
	2.5 INP Amendment 3
	ettings and Features
Auto sync	temigs and reactives
	mental, ADSL, VDSL technology modes configurable
	nual Framing mode
	for ADSL2+ and VDSL2
	for ADSI 2+ and VDSI 2
	PTM modes configurable
	ort for ADSL2+ and VDSL2 (configurable for upstream)
downstrear	
Vectoring s	upport for VDSL2
	support in VDSL2 and VDSL bonded
Modem Su	immary Results
Modem sta	te
ADSL mode	e, VDSL profile
	maximum attainable bit rate (payload)
Capacity	, , , , , , , , , , , , , , , , , , ,
Actual marc	nip
1 MHz atte	ruation
Group rate	for DSL bonded
	imum attainable bit rate for DSL bonded
DSL Signal	
Sync count	
Trained pat	
Loop length	
Vectoring s	
	al attenuation)
	attenuation)
1 MHz atte	,
TX power	
Interleave of	 lelav
Actual INP	,
Noise Mar	ain
	noise margin
Actual noise	
	noise margin
DSL Errors	oise margin
	rd error correction)
,	<u> </u>
HEC (in ATN	redundancy check)
	, , , , , , , , , , , , , , , , , , ,
ES (errored	seculus)

SES (severely errored seconds) UAS (unavailable seconds)

Specifications
DSL Alarm Seconds
LOF (loss of frame) seconds
LOS (loss of sync) seconds
LOM (loss of margin) seconds
Band Statistics
LATN per band (line attenuation)
SATN per band (signal attenuation)
TX power per band
Graphical Results
SNR (signal to noise ratio-per-tone)
BPT (bits-per-tone)
QLN (quiet line noise-per-tone)
Hlog (including bridged tap length conversion)
DSL Identity
Vendor code
Vendor revision
Vendor software revision
Vendor PHY revision
Modem chipset (hardware revision)
SC-TPS serial number
SC-TPS software version
Data Mode Selection
PTM, ATM, Auto
ATM Results
Cell count user (RX/TX), OAM (RX/TX), bad (RX), dropped (RX)
HEC, OCD, LCD errors
DSL Retransmission (Upstream/Downstream)
Status
RTX-TX
RTX-C
RTX-UC
INP rein

Network	
Data Modes	
Bridged Ethernet	
IPoE	
PPPoE	
Multi-VLAN	
IPv6oE	
IPv6 Multi-VLAN	
VLAN for DSL Bridge Mode (Ethernet Mode – Bridge Router)	and
Tag On/Off	
VLAN interface count 1,2,3	
ID selection 0 – 4095	
Priority selection 0 – 7	
MAC Setting	
Factory default, user-defined	
IP Setup and Status	
WAN/LAN status	
Gateway/DNS	
Static or DHCP	
DHCP server on LAN	
DHCP user class	
DHCP vendor class	
IP release/renew	
DNS support WAN and LAN	
IPV6 mode: Manual, Stateless, DHCPv6 Stateful	
DHCPv6 option: none, IA_PD	
IPv6 global address	
Local address mode: Manual, Automatic	
Local IPv6 address	
Subnet prefix length	
IPv6 gateway	

IPv6 gateway

DNS server

## WAN/LAN Results

IP address, net mask, gateway, DNS, MAC address

## PPP/IP Connectivity

BRAS: PAP/CHAP IPCP

PPPoA, PPPoE, IPoA, IPoE, bridged

RFCs 2364, 2516, 1483, 2684

### DSL Bridge to WiFi

Configure SSID over 802.11b/g/n (2.4 GHz)

Optional security using WEP, WPA, WPA2

Configured via WiFi interface in remote access (requires Mobile App Connectivity software option)

**Vectoring Status** 

V-Not Configured, V-Running, V-Full, V-Friendly

10/100 Ethernet TE
Test Interface
10/100 Ethernet, RJ45
Data Modes
IPoE, PPPoE, Data off
MAC Setting
Factory default, user-defined
IP Setup and Status
LAN status
Gateway/DNS
Static or DHCP
DHCP user class
DHCP vendor class
IP release/renew
DNS support
IPV6 Mode: Manual, Stateless, DHCPv6 Stateful
DHCPv6 option, none, IA_PD
IPv6 global address
Local address mode: Manual, Automatic
Local IPv6 address
Subnet prefix length
IPv6 gateway
DNS Server
LAN Results
IP address, net mask, gateway, DNS, MAC address
VLAN (on Ethernet 10/100)
Tag on/off
VLAN interface count 1, 2, 3
ID selection 0 – 4095
Priority selection 0 – 7
Ethernet Results
Link status, RX/TX bytes, RX/TX frames, RX/TX errors
IP Data
Test Interface
10/100 Ethernet, RJ45
ADSL2+/VDSL2, RJ45

Echoes sent/received, ping delay (cur/ave/max/min), lost count/

Supports IP address, DNS name, or gateway destination

Hop count, name lookup, and IP address of hops Supports IP address and DNS address destination

File Transfer Throughput Test		
Transfer protocol	FTP, HTTP	
Transfer direction	download, upload	
HTTP authentication type	none, basic, digest	
Save downloaded file	yes, no	
Concurrent download	disabled, 1, 2, 3	
Auto repeat	disabled, enabled	

Results on status, byte transferred, total transfer rate, total transfer time, pre-transfer time, start transfer time, nake lookup time, connection time, redirection count, HTTP code, header size, request size

#### Additional IP Data Test Software Option

Web connectivity through browser

Proxy server

### VoIP

#### **Test Interface**

10/100 Ethernet, RJ45

ADSL2+/VDSL2, RJ45

### **Supported Signaling Protocols**

H.323 ITU-T H.323 version 3 fast connect

H.323 ITU-T H.323 version 3 full connect

SIP RFS 3621

MGCP

#### **Supported Codec Configuration**

ITU-T G.711 u-law/A-law (PCM/64 kbps)

ITU-T G.722 64K

ITU-T G.723.1 (ACELP/5.3, 6.3 kbps)

ITU-T G.726 (ADPCM/32 kbps)

ITU-T G.729a (GS-ACELP/8 kbps)

User-selectable silence suppression, jitter buffer

User-selectable transmit source (live voice conversation, tone transmit, IP voice announcement)

DTMF in-band

### **General VoIP Settings**

User-selectable calling alias

User-selectable or default MAC address

STUN server

SIP query with URL

## **Gateway Settings**

User-selectable static or no gatekeeper direct connect mode

Supports inbound and outbound calls, with or without gatekeeper support

**Ping and UDP Statistics** 

IP ping mode: IPv4, IPv6

percentage, packet size

Traceroute ICMP and UDP Statistics

#### Reported Results - VoIP

#### **Call Stats**

Full incoming call statistics, including IP address, far-end alias, far-end name, RTCP availability/ports, codec and rate, call signaling support, silence suppression enabled, and call duration

#### Throughput Audio

Sent/received in bytes and packets, out-of-sequence packets, remote packets

#### Audio Delay

Network, encoding, packetization, buffering, and total delay

#### Local OoS

Audio packets lost

Audio overall QoS current/min/max/QoS

#### Voice Stream

Packet delay, packet jitter, packet loss, overall QoS

#### **Additional VoIP Software Options**

MOS Software Option (requires VoIP)

#### **Audio Quality**

Call quality R-Factor current/min/max/average

Line quality R-Factor current/min/max/average

R-Factor G.107 current/min/max/average

R-Factor burst current/min/max/average

R-Factor gap current/min/max/average

CQ MOS current/min/max/average

LQ MOS current/min/max/average

PQ MOS current/min/max/average

Voice and video quality rating based on user-defined packet metric thresholds

MOS rating and R-Factor

#### Signaling Software Option (requires VoIP)

Skinny Cisco client protocol (SCCP)

#### IP Video

#### **Test Interface**

10/100 Ethernet, RJ45

ADSL2+/VDSL2, RJ45

#### Modes

Terminate, Monitor

### **Set-Top Box Emulation**

IGMPv2 and v3 emulation client

IGMP message status/decode status/error message

RTSP emulation client

#### **Service Selection**

Broadcast auto

Broadcast MPFG2-TS/UDP

Broadcast MPEG2-TS/RTP/UDP

Broadcast RTP/UDP

Broadcast rolling stream

Broadcast TTS/UDP

Broadcast TTS/RTP/UDP

RTSP MPEG2-TS/(RTP)/UDP

RTSP MPEG2-TS/(RTP)/TCP

RTSP RTP/UDP

RTSP RTP/TCP

#### Video Source Address Selection

IP address and port number

IP address, port number, and VoD URL extension

RTSP port select

RTSP vendor select

### Video Analysis Per Video Stream

Simultaneous Stream Support

3 terminate, 3 monitor

#### **Packet Loss Statistics**

Loss QoS threshold selection, current/history

Continuity errors count

Continuity errors current/max count %

RTP packets lost count

RTP packets lost current/max count %

RTP loss distance errors current/max/total

RTP loss period errors current/max/total

Minimum RTP loss distance

Maximum RTP loss period

Total RTP OOS count

Total RTP headers errors count

#### **Packet Jitter Statistics**

Jitter QoS threshold selection, current/history

PCR jitter current/average/max

RTP jitter current/max

### **Latency Results**

Latency threshold selection, current/history

IGMP latency ms

RTSP latency ms

Maximum latency ms

Video Stream Data Results	WiFi	
	Modes	
Total current/min/max/average		Fi Access Doint
IP current/min/max/average	- WiFi Scan, WiFi Network Test, WiFi Access Point WiFi Scan Features	
Video current/min/max/average		
Audio current/min/max/average	Detects all available 802.11b/g/n 2.4 GHz WiFi networks  Reports SSID, channel, security setting, power level, MAC address,	
Data current/min/max/average	802.11 protocol	etting, power level, MAC address,
Unknown current/min/max/average	Histogram to view all WiFi netwo	ork signal strengths over time
Stream Quality Error indicator OoS	WiFi Network Features	
	Connect to a WiFi station as an e	
Error indicator count	results and run tests such as One	Check or Web Browser
Sync errors count	End Point results reported: RX ar	d TX bytes, frames, errors,
PAT errors count	dropped, collisions WiFi Access Point (AP) Feature	
PMT errors count	Configure the meter as a WiFi AF	
PID timeouts count		(Ethernet to WiFi bridge)
Service name	Coaxial Cable Testing	
Program name	SmartIDs	DC mainframa DN mumbara CCC
PID Analysis (each stream)	Now supported on SmartClass TI TPSVW, CSC-TPSVW-CU, SCTPS-A	
PID number	Settings	
PID type (video, audio, data, unknown)	Support any cable coax type wit	h configurable velocity of
PID description	propagation (VOP) and cable compensation	
Signaling Protocol Message Decode	Tests	
IGMP messages	Locate SmartIDs	Identify cable runs
RTSP messages	VDSL Home Run Check	Test coax home runs to be used
Standards	<u> </u>	for VDSL
RFS 2236, IGMP	Whole Home Check	Test entire coax network at physical layer prior to HPNA test
RFC 2326, RTSP	Features	priysical layer prior to tirrix test
ISO (IEC 13818), video transport stream and analysis	Test Summary	Pass/fail results of cable faults,
ETSI TR 10-290 V2.1, video measurements		noise ingress, and frequency
TFC 1483; 2684, ATM AAL5		sweep
RFC 2364, PPPoAAL5	Network Map	Visual overview of coax
Layer Correlation	D 1 1 1 1 1 1 1 1 1 1 1 1 1 1 1 1 1 1 1	network
Combined result view for DSL LOS, DN (downstream) CRC, DN FEC, Ethernet RX errors, RX dropped, video continuity error,	Detailed View	View cable lengths, faults, splitters, etc.
video RTP lost, video loss distance total, video loss period total	Sweep Data	Frequency sweep data graph
Additional IP Video Software Options	HPNA Network Test	
VMOS Software option (requires IP video)	Features	
Video Relative MOS PID/Class	Supports testing over RJ45 interface	
Video Absolute MOS PID/Class	Quick and Chronic test available	
Audio MOS PID/Class	Settings	
AV MOS PID/Class	Configurable minimum PHY rate	12 – 256
	Configurable SNR	0 - 40
	Configurable max packet loss	0 – 99 (quick)

Detailed View	View cable lengths, faults, splitters, etc.	
Sweep Data	Frequency sweep data graph	
HPNA Network Test		
Features		
Supports testing over RJ45 interface		
Quick and Chronic test available		
Settings		
Configurable minimum PHY rate	12 – 256	
Configurable SNR	0 - 40	
Configurable max packet loss	0 – 99 (quick) 0 – 9,999 (chronic)	
Payload length size	6 – 1482	
Number of packets to send	0 – 5,000 (quick) 0 – 500,000 (chronic)	

#### **General Connection Status**

Station list including indication of the host

Device ID number

Device MAC address

Device HPNA Coppergate chipset firmware and version identification

#### **HPNA Network Results**

Segment specific rate, constellation, and baud

Segment specific packet error rate (PER)

Segment specific SNR

Segment specific receive power

Segment MAC addresses

#### **Fiber Test**

#### **Optical Power Meter**

USB optical power meter	MP-60,MP-80
Min/Max/Average optical power level	dBm, mW

Selectable pass/fail threshold

Reference value

### Copper Test

Copper lest	Range	Resolution	Accuracy
AC Volts	0 – 300 peak	1 V	2% ±1 V
DC Volts	0 – 300 peak	1 V	2% ±1 V
DC VOILS	0 – 300	1	2% ±1 V 2% ±2.5 Ω
	1 – 9.99 kΩ	10	2%
Resistance	10 – 99.9 kΩ	100	2%
	100 – 999 kΩ	1 k	2%
	1.0 – 9.9 MΩ	10 k	6.5%
	10.0 – 100 MΩ	100 k	10%
	0 – 49.99 Ω	1	2% ±2.5 Ω
	50 – 999 kΩ	1	5% ±2.5 Ω
	1.0 – 9.99 kΩ	10	5%
Leakage	10.0 – 99.9 kΩ	100	5%
	100 – 999 kΩ	1 k	5%
	1.0 – 9.9 MΩ	10 k	10%
	10 – 100 MΩ	100 k	15%
Distance to	0 – 999 m (0 – 3 k ft)	9 m (30 ft)	
Short	1 – 10 km (3 – 30 k ft)	30.5 m (100 ft)	
Capac-	0 – 44.9 nF	3% ±45 pF	
itance/	45 nF – 1.04 μF	3%	
Opens	0 – 999 m	0.1 m (1 ft)	
	(0 – 2,999 ft)		
	1 – 20 km	0.1 m (1 ft)	
	(3 – 66 k ft)		
DC Current	0 – 110 mA	1 mA	±2% ±1 mA
Longitudi-	35 – 70 dB	1 dB	2 dB
nal Balance	Good ground check to verify longitudinal balance results		
Load Coil	0 – 8230 m	up to 5	±1
Counter	(0 – 27 k ft)		
POTS	DTMF or Pulse Dial mode		
Dialer			

#### Job Manager and Test Results

#### **Features**

Create a job to save test results in an XML file to be uploaded to an FTP server  $\,$ 

#### Settings

Each job file consists of: Circuit ID, Work Ticket, Tech ID

Configurable FTP server address, directory, username, and password

### **Mobile Device Application**

#### Features

Available for iOS devices (iPad®, iPhone®, iPod touch®)

Available for Android™ phone and tablet devices (Android 3.0 OS and later)

Remote Control SmartClass TPS over 802.11 wireless connection

Access to technician support content such as the users' manual, quick cards, training videos, and accessory guides

## General

#### **Power Supply**

Battery	LiON internal rechargeable, field- replaceable 4400 mA	
Operating time	>4 hours	
Auto power down (adjustab	ole)	
Charging time	Approx. 6 hours	
AC line operation	Via external adapter/car charger	
Connector		
DSL	8-pin modular (RJ45)	
Ethernet	8-pin modular (RJ45)	
T/A, R/B, ground	2 mm recessed banana	
POTS	8-pin modular (RJ45)	
USB	USB 2.0	
SmartClass TDS mainframe RN numbers CSC-TDSV/W CSC-TD		

SmartClass TPS mainframe BN numbers CSC-TPSVW, CSC-TPSVW-CU, SCTPS-AB, and SCTPS-AB-CU support USB high power ≤500 mA; whereas previous hardware supported USB low power ≤100 mA only

## Connectivity

USB flash drive

Remote access through FTP

Remote operation Ethernet, DSL, and WiFi (Mobile App Connectivity Software option required for WiFi)

Mobile Device Application (used with Mobile App Connectivity Software option)

Bluetooth (not yet supported in software)

### Permissible Ambient Temperature

Nominal range of use	±0 to +40°C (±32 to 122°F)
Storage and transport	-30 to +60°C (-22 to 140°F)

### Humidity

Operating humidity

Physical		
Size (H x W x D)	230 x 120 x 70 mm (9.05 x 4.72 x 2.75 in)	
Weight, including batteries	<1.1 kg (2.5 lb)	
Display	320 x 240 LCD color	
CE marked		

## **Ordering Information – Available Packages**

The SmartClass TPS can be ordered in full configuration for high-end triple-play test demands, or it can be scaled down for specific needs and applications. All packages include IP data support for FTP/HTTP throughput, traceroute, and IP ping test. The unit is delivered in a carrying case with test leads.

Description	Package #	ADSL2+	VDSL2	Bonded ADSL	Bonded VDSL	WiFi	Copper	Web	VoIP	MOS	IPTV	VMOS
Non-Copper Mainframe	Packages											
SmartClass TPS ADSL Best Value package	SCTP-V-PO					SW option						
SmartClass TPS VDSL Silver package	SCTP-V-P1		-			SW option						
SmartClass TPS web Silver package	SCTP-V-P3		•			SW option		•				
SmartClass TPS web and video Silver package	SCTP-V-P8		•			SW option		•			•	
SmartClass triple play Silver package	SCTP-V-P11	-	-			SW option						•
SmartClass TPS bonded ADSL/VDSL Silver package	SCTP-V-P31	•	-			SW option						
SmartClass TPS bonded ADSL/VDSL and web Silver package	SCTP-V-P33	•	-	-	-	SW option		•				
SmartClass TPS bonded ADSL/VDSL, web, and video Silver package	SCTP-V-P38	•	-	-	-	SW option		•				•
SmartClass triple-play with bonded ADSL/VDSL Silver package	SCTP-V-P311	•	•	•	•	SW option		•				•
SmartClass TPS ADSL Gold package	SCTPC-V-P0	-				SW option	-					
SmartClass TPS VDSL Gold package	SCTPC-V-P1		•			SW option	•					
SmartClass TPS Web Gold package	SCTPC-V-P3		•			SW option	•	•				
SmartClass TPS web and video Gold package	SCTPC-V-P8		-			SW option	•	•			•	•
SmartClass triple play Gold package	SCTPC-V-P11		-			SW option	•	•	•	•	•	•
SmartClass TPS bonded ADSL/VDSL Gold package	SCTPC-V-P31		•			SW option	•					
SmartClass TPS bonded ADSL/VDSL and web Gold package	SCTPC-V-P33	-				SW option	-					
SmartClass TPS bonded ADSL/VDSL, web, and video Gold package	SCTPC-V-P38	•	•	•	•	SW option	•	•			•	•
SmartClass triple-play with bonded ADSL/VDSL Gold package	SCTPC-V-P311	•	•		•	SW option	•	•				•

## **Ordering Information – Available Packages**

				ADSL				
Description	Package Number	ADSL2+	VDSL2	Annex B	WiFi	Copper		
Packages with the Broadcom 63168 Modem that Support ADSL Annex B (bonded is not supported)								
SmartClass TPS ADSL (Annex A only) Silver package	SCTP-AB-P0				SW option			
SmartClass TPS ADSL (Annex A/B) and VDSL (30a) Silver package	SCTP-AB-P1				SW option			
SmartClass TPS ADSL (Annex A/B), VDSL (30a) WEB Silver package	SCTP-AB-P3				SW option			
SmartClass TPS ADSL (Annex A only) Gold package	SCTPC-AB-P0				SW option	•		
	SCTPC-AB-P1	•	•	•	SW option	•		
SmartClass TPS ADSL (Annex A/B), VDSL (30a) WEB Gold package	SCTPC-AB-P3				SW option	•		

### Software Options\*

		Mainframe Version Support			
Description	Code	SCTPS-BONDED SCTPS-BONDED-CU	SCTPS-AB SCTPS-AB-CU		
ADSL (bonded) option	SCTP-ADSL-BONDED				
VDSL (bonded) option	SCTP-VDSL-BONDED				
Web browser option	SCTP-WEB		•		
VoIP option includes SIP, H.323, and MGCP signaling	SCTP-VOIP		•		
SCCP signaling option (requires VoIP option)	SCTP-SCCP		•		
MOS option for VoIP (requires VoIP option)	SCTP-MOS		•		
IP video option	SCTP-IPVIDEO		•		
VMOS option for IPTV (requires IP video option)	SCTP-VMOS				
WiFi test option	SCTP-WIFI		•		
HPNA test option	SCTP-HPNA				
Mobile app connectivity (revision 1) option	SCTP-APP-REV01		•		
ADSL1/2/2+ Annex B software option	SCTP-ANXB		•		

<sup>\*</sup> Software options can be factory installed before delivery or are field upgradeable.



Contact Us

**+1 844 GO VIAVI** (+1 844 468 4284)

To reach the Viavi office nearest you, visit viavisolutions.com/contacts.

© 2017 Viavi Solutions Inc. Product specifications and descriptions in this document are subject to change without notice. smclasstpsVDSL-ds-nse-ae 30168392 900 0217

20 // SmartClass TPS viavisolutions.com